

# **Universal Fire Extinguisher Mount**

# Thank you for choosing Rough Country for all your vehicle needs.

Please read instructions before beginning installation. Check the kit hardware against the kit contents shown below. Be sure you have all needed parts and know where they go.

If question exist, please call us @1-800-222-7023. We will be happy to answer any questions concerning this product. Check all fasteners for proper torque. Check to ensure for adequate clearance between all components. Periodically check all hardware for tightness.

## **KIT CONTENTS:**

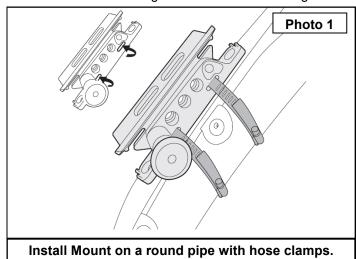
Fire Extinguisher Mount x1 Small Hose Clamps x2 Large Hose Clamps x2

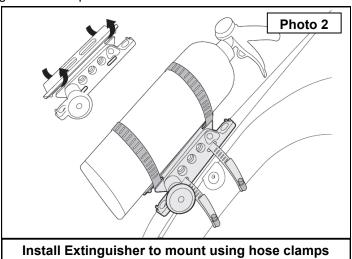
### **TOOLS NEEDED:**

Flathead Screwdriver

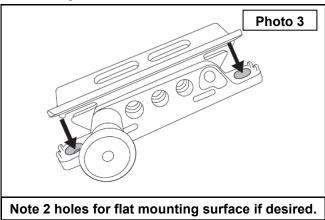
#### **INSTALLATION INSTRUCTONS**

- 1. Install the Fire Extinguisher Mount on a round pipe where desired using the two small hose clamps. See Photo 1.
- 2. Install the Fire Extinguisher to the Mount using the two large hose clamps. See Photo 2.





3. Note there are 2 holes for a flat mounting surface if desired. Hardware not included. See Photo 3.



By purchasing any item sold by Rough Country, LLC, the buyer expressly warrants that he/she is in compliance with all applicable, State, and Local laws and regulations regarding the purchase, ownership, and use of the item. It shall be the buyers responsibility to comply with all Federal, State and Local laws governing the sales of any items listed, illustrated or sold. The buyer expressly agrees to indemnify and hold harmless Rough Country, LLC for all claims resulting directly or indirectly from the purchase, ownership, or use of the items.